

Tunisia



DEMOGRAPHIC INFORMATION

163,610
Area (sq km)

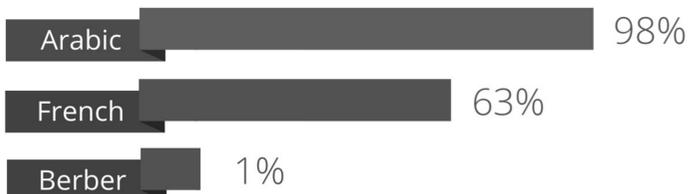
11,721,177
Population

7.9%
Children 5 Years
or Younger

N/A
Children with
Disabilities

N/A

Mean Maternal Age



Commonly Spoken Languages



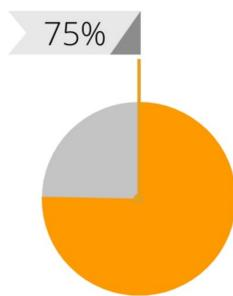
Ethnic Groups

3

Professional Music Therapists


75%

Work With Young Children



Rihab Jebali, PhD

National Music Therapy Association -Tunisia
Harmony Center Of Music Therapy And Therapeutic Services



\$15.73
Individual

\$10.49
Group

\$17.48
Assessment

Average Rates (USD)

MUSIC THERAPY



Schools



Communities



Hospitals

Early Childhood Work Settings



Foundations



Government Funds



Private Pay

Funding Sources